BATHYMETRICAL DISTRIBUTION, BHOMETRICAL CHARACTERISTIC AND LENGTH - DRY WEIGHT RELATIONSHIPS OF ACARTIA (PARACARTIA) LATISETOSA (COPEPODA - CRUSTACEA) OF LAKE QAROUN

Adel A. Mageed

National Institute of Oceangraphy and Fisheries 101 Kasr Al-Ainy st., Cairo Egypt

(Received : January 22, 2000)

Key words: Acartia latisetosa, Copepoda, bathymetrical distribution, biometrical characteristics, length-dry weight relationships, Qaroun Lake.

ABSTRACT

Samples of A. latisetosa were collected monthly from 22 stations among Lake Qaroun during January – December 1993. The bathymetrical distribution, the different biometrical characteristics and length – dry weight relationships were estimated.

The nauplius larvae represented 88.31 % of the total number of the developmental stages followed by copepodite stages (7.96 %), whereas the adult stage represented 3.73 % only.

The maximum counts of the total number were recorded at the east and south of the lake. The peak of flourishing for nauplius larvae, copepodite stages and adults was mostly recorded during winter, summer, and spring respectively.

The total body length ranged between 0.7164 mm to mm 0.9060 for females and 0.8171 mm to 0.8994 mm for males. The average dry weight of females was 3.520 μ g whereas that of males was 2.202 μ g.

INTRODUCTION

Lake Qaroun was originally a fresh water lake, and changed to a saline water lake. At present, it has an area of about 220 km² which lies between the longitude 30'25' and 30'50'E and latitude 29'24' and 29'33'N. It lies at 90 km SW of Cairo. It's maximum depth is 8.2 m. The main source of the lake water is the agricultural drainage water of El-Fayoum province through El-Wadi and El-Bats drains at the east of the lake. The lake salinity has reached about 42 gm/l (Sabae, 1993 and 1996). As a result of increasing salinity, the freshwater fishes have disappeared (Boraey *et al.*,1980). To compensate the loss of freshwater fishes, various species have been introduced from the Mediterranean Sea (Ishak, 1980).

(Paracartia) latisetosa (Kriczaguin, 1873) Acartia was transported to the lake through the transplantation of the marine fishes from the Mediterranean Sea at Alexandria. A. latisetosa is one of the most important food items for most marine fishes and plays a major role in the transfer of energy to higher trophic levels (Gaudy, 1984 and Moraitou - Apostolopoulou et al., 1986). Like most Acartiidae, it is restricted to coastal, brackish and marine waters (Belmonte, 1992). In these environments, the Acaritiidae are abundant, sometimes being the dominant component of zooplankton (Tranter & Abraham, 1971 and Gastel & Courties, 1982). It has been found in many localities of the Mediterranean Sea (Steuer, 1929; Carli & Crisafi, 1983), and in Suez canal at a fairly high salinity (46 ‰) (Fox, 1927). It was also recorded from Mauritania (Rose, 1993), Madagascar (Dussart, 1989) and a coastal lagoon in the southern Adriatic Sea (Belmonte et al, 1987). Dowidar and El Nady (1982), Khalifa (1994) and Mageed (1998) recorded A. latisetosa in Lake Qaroun.

Most of the previous studies that related to A. latisetosa concerned with counts of organisms. No previous work was so far done to assess the length – dry weight relationships. There is an obvious need

Bathymetrical distribution, biometrical characteristic and length - dry weight relationships of Acartia (paracartia) latisetosa (copepoda - crustacea) of lake Qaroun 119

for conversion factor that reliably define the relationship between dry weight and total length. The objective of this paper is to reveal the relationship between dry weight and length in addition to other parameters, as well as determination of the bathymetrical distribution of *A*. latisetosa in Lake Qaroun.

MATERIAL AND METHODS

A. latisetosa was collected monthly with zooplankton samples from Lake Qaroun during January – December, 1993. The samples were collected from 22 stations on the lake (Fig.1) using plankton net of 55- μ mesh size. The net was towed vertically from near the bottom layer to the water surface. 264 samples were collected to be preserved directly with 4 % formalin solution. The volume of each sample was concentrated to 100 ml and three sub-samples of 5 ml were transferred into a counting cell, and each individual of A. latisetosa stages was identified under binocular research microscope.

The total length, prosome length and width, urosome length and width, furcal rami length and width and left first antenna length and width of twenty adult females and males were measured in mm. These individuals were sorted from the preserved samples. The measurements were done by an eyepiece micrometer using light microscope (Carl-Zeiss) at X 40 magnification. To achieve dry weight of these individuals, each one of twenty individuals was washed in distilled water and transferred after the measurements to a pre-dried (at 105°C for 24 hours) and weighed small aluminum boat. It was then transferred to a glass vial of 5 cm long and 1 cm in diameter and then dried in an oven for 24 hours at 60° C. The glass vials were closed and stored in a desiccator until cooled, and the boats were weighed again, using Mettler-Toledo GmbH balance readable to $0.1 \mu g$. The dry weight of the specimens was

balance readable to 0.1 μ g. The dry weight of the specimens was determined by subtracting the dry boat weight from the total weight of the dry boat and specimens weight. The linear regression between dry weight, total length and other relations of *A. latisetosa* has been described using a computer excel (Ver. 5.0) software.

RESULTS

Bathymetrical distribution:

The different developmental stages of *A. latisetosa* were recorded. The annual average of the total number was 29205 organisms/m³. The maximum counts of the total number of these stages were recorded at the east and south of the lake. The number decreased towards the northern part (Fig. 2). Nauplius larvae represented 88.31% of the total number of the developmental stages followed by copepodite stages (7.96 %), where as the adult stage represented 3.73 % of the total copepod numbers.

Nauplius larvae:

Nauplius larvae were concentrated at the eastern side of the lake, and decreased towards the west and the north (Fig. 3).

Copepodite stages:

The maximum numbers were observed at the east, northern east, and southern middle (Fig. 4).

Adult stage:

The number of adult organisms increased in the east towards the north and in the middle towards the south, whereas at the west the number decreased towards the far west (Fig. 5).

Bathymetrical distribution, biometrical characteristic and length - dry weight relationships of Acartia (paracartia) latisetosa (copepoda - crustacea) of lake Oaroun 121

Seasonal variations:

Nauplius larvae: -

The peak of nauplius larvae was recorded during winter, their number deceased gradually during the other seasons (Fig. 6).

Copepodite stages:

Summer season witnessed the highest counts of the copepodite stages (4012 organisms $/ m^3$) whereas the lowest counts were observed during winter season (Fig. 7).

Adult stage:

The highest numbers were recorded during spring while the lowest were recorded in winter (Fig. 8).

2-Biometrical characteristic of adults:

Body length ranged between 0.9060 mm to 0.7164 mm for females and 0.8994 mm to 0.8171 mm for males (Table 1).

Prosome length represented 79.57 % and 75.74 % of the total body length for females and males respectively, whereas urosome length represented 13.30 % and 20.99 % of the total body length for females and males respectively. The left first antenna length reached 77.90 % and 69.86 % of the total length for females and males respectively.

The linear regression relationship of the lengths of the different body parts is shown in Table (2) whereas that of body length and width is in Table (3).

3- Length - dry weight relationships: -

The average dry weight of females was $3.520 \ \mu g$, whereas that of males $2.202 \ \mu g$. The dry weight measurements of the adult stage of females and males were plotted against their respective length as shown in figures 9 and 10. The relationships depicted in these graphs are expressed by the formula y = a + bx. The length of the organisms is measured in mm, the dry weight in microgram. The linear regression equation between the total length and the dry weight is:

equation between the total length and the dry weight is:

Total length = 0.8079 + 0.0214 DW for females $r^2=0.4649$ Total length = 0.8004 + 0.0154 DW for males $r^2 = 0.4344$

From these equations, it is possible to calculate the length or the dry weight of adults, if any one has been available.

DISCUSSION

The water temperature of Qaroun Lake ranges from 14°C in January to 32°C in July. The difference in temperature between surface and bottom is no more than 2°C. There is no thermal startification (Wilbert, 1995). According to radiocarbon tests of fossil pollen in the lake sediment, it had existed for 9000 years (Mehringer *et al.*, 1979). In this time, the lake was a freshwater lake whereas now it is a saline lake of about 42 gm salts/l (Sabae, 1993 & 1996).

A. latisetosa has been acclimatized with the new environment of Qaroun Lake after transportation from the Mediterranean Sea. The salinity tolerance of nauplair stages is a major factor affecting the abundance of the copepod in Lake Qaroun. Tester and turner (1991) concluded that A. latisetosa prefers or requires lower salinity than other copepods. In the present study, its maximum numbers were reported at the east of the lake, where the agricultural drainage water discharges and lowering salinity.

Nauplius larvae and copepodite stages were found dominating during winter and summer respectively, whereas adult stage appeared with maximum counts during spring. Belmonte (1992,1997, and 1998) suggested that the distribution in space and time may owe a lot to the fact that a number of *Acartia* species are known to produce diapause eggs that

122

Bathymetrical distribution, biometrical characteristic and length - dry weight relationships of Acartia (paracartia) latisetosa (copepoda - crustacea) of lake Oaroun 123

September with annual average of 1490 organisms/ m^3 . He observed A. *latisetosa* in Lake Qaroun in addition to other rare copepod species, with 99.40 % of the total adult copepods.

Dowidar and El Nady (1982) observed A. latisetosa as the most abundant zooplankton species in the lake, as it contributed from 75 - 100% of the total zooplankton counts, but they collected their samples by plankton net of 158 micrometers mesh size.

Belamote *et al* (1987) collected zooplankton samples monthly from March to November 1987 in Acquatina Lake, Italy. They found A. *latisetosa* as the dominant species from June to November.

Matthews & Hestad (1977) and Lovegroue (1996) recommended the use of dry weight as an expression of biomass and demonstrated that careful use of accepted techniques gives reproducible results.

In the present study, the dry weight was estimated for the preserved individuals with formaldehyde inspite of several reports that have been made about decreases in dry weight of formalin preserved marine plankton (Williams and Robins, 1982). Such preservation allows the different measurements of the body parts of each individual in comparison with its dry weight. To avoid losses of volatile components during dry weight measurements, drying was done for 24 hours in an oven at 60°C according to Giese (1967) and Palerini & Bianchi (1994).

Dowidar and El Nady (1982) measured the average dry weight of 100 individuals of A. latisetosa in Qaroun Lake as 293 microgram. Christon and Verriopoulos (1993) calculated the dry weight of A. clausi in the eastern Mediterranean Sea at Greece. They found the mean weight of adult females has been ranged from 3.86 to 6.18 microgram, whereas that of adult males ranged between 2.84 and 4.16 microgram. In the present study, the average dry weight of females was 3.520 microgram

of adult females has been ranged from 3.86 to 6.18 microgram, whereas that of adult males ranged between 2.84 and 4.16 microgram. In the present study, the average dry weight of females was 3.520 microgram whereas that of males was 2.202 microgram. Uye (1982) noted that the dry weight of zooplankton varies with sex.

Hussien and Abdel-Aziz (1997) concluded that the length and weight of females were always higher than the males. In the present study, the female length ranged between 0.906 mm and 0.716 mm, whereas that of male ranged between 0.899 mm and 0.817 mm. Rose (1933) measured the length of *A. latisetosa* as 0.82 - 0.93 mm for females and 0.81 - 0.91 mm for males.

Dowidar and El-Nady (1982) pointed out that the mean length of *A. latisetosa* varied between a minimum of 0.9 mm in summer and maximum of 1.1 mm in winter. They also estimated the protein, lipid, and carbohydrate content of *A. latisetosa* (12.9, 2.97 and 0.6 % respectively of the total wet weight). They and Russel-Hunter (1970) reported that, at least three quarters of the marine protien productivity at the second trophic level occurs in the zooplankton, which is in turn the direct food of zooplankton feeding animals.

ACKNOWLEDGMENT

The measurements and dry weight were done in laboratories of the National Institute of Water and Atmospheric Research, Wellington, New Zealand. My thanks for Prof. Bradford – Grieve for her proficient suggestions.

REFERENCES

Belmonte, G. (1992). Diapuse egg production in Acartia (Paracartia) latisetosa (Crustacea, Copepoda, Calanoida).Bull.Zool., 59:363-366.

Bathymetrical distribution, biometrical characteristic and length - dry weight relationships of Acartia (paracartia) latisetosa (copepoda - crustacea) of lake Qaroun 125

- Belmonte, G. (1998). The egg morphometry of seven of Acartiidae species: a preliminary survey of taxonomy of Calanoids. J. Mar. Sys., 15: 1-4.
- Belmonte, G.; P. Castello; M. R. Piccinni; S. Quarta; F. Rubino; S. Geraci; and F. Boero (1997). Resting stages in marine sediments of the Italian coast. Biology and ecology of coastal water. 28 EMBS Symposium, 53-58.
- Boraey, F. A.; M. Kassas; and S. I. Ghabbour (1980). Studies on the changes of some ecological factors affecting first life in Lake Qaroun. The Nile and its environment, Water Supply Manage., 4(1-2): 99-102.
- Carli, A. and P. Crisafi. (1983). Copepodi Languanari: Guide per il riconoscmento delle acque Langunari e costiere italiane. 11.AQ/1/230, CNR, Roma, 125 pp.
- Castel, J. and C. Courties (1982). Composition and differential distribution of zooplankton in Areachon bay. J. Plankton Res., 4: 417-433.
- Christou, E. D. and G. C. Verrioppoulos (1993). Length, weight and condition factor of *Acartia clausi* (Copepoda) in the eastern Mediterranean. J. Mar. Biol. Ass. U. K. 73: 343-353.
- Dowidar, N. M. and F. E. El Nady (1982). Chemical composition of invertebrate animals from Lake Qaroun (Upper Egypt). 1- Acartia latisetosa
- (Kriczaguin) (Copepoda, Crustacea). Bull. Inst. Ocean. And Fish., ARE, 8(2): 239-256.
- Dussart, B. (1989). Crustaces copepodes calanoides des eaux interieures Africaines. Crustaceana, Suppl., 15, 205pp.

- Dussart, B. (1989). Crustaces copepodes calanoides des eaux interieures Africaines. Crustaceana, Suppl., 15, 205pp.
- Fox, H. M. (1927). General part. Zool. Res. Cambridge Exped. Trans. Zool., 50, London, 1-64.
- Gaudy, R. (1984). Structure et fonctionnement de l'ecosysteme zooplanctonique del'interface terrmer en Miditerranee nordoccidentale. Oceanis, 10: 367-383.
- Giese, A. C. (1967). Some methods for study of the biochemical constitution of marine invertebrates. Oceanogr. Mar. Biol. A. Rev., 5: 159-186.
- Hussein, M. M. and N. E. M. Abdel- Aziz (1997). Biometrics method for biomass determination of the dominant copepods in the neritic zone of Alexandria (Egypt). Bull. Nat. Inst. of Oceanog. and Fish., ARE, vol. 23: 83-101.
- Ishak, M. M. (1980). The fisheries of Lake Qaroun, Egypt. ICLARM. NEWSL, vol. 3(1): 14-29.
- Khalifa, N. S. (1994). Ecological studies on zooplankton of Lake Qaroun, M. Sc. Thesis, Fac. of Sci. Cairo Univ. 167pp.
- Mageed, A. A. (1998). Zooplankton of Lake Qaroun (Fayoum- Egypt) during 1996. Bull. Nat. Inst. of Oceanog. and Fish., ARE, vol. 24: 161-177.
- Mathews, J.B.I.and L.Hestod (1977). Ecological studies on the deepwater pelagic community of Korsejordan, Western Norway. Sarsia, 63:57-63.
- Mehringer, P. J.; K. L.; F. A. (1979). A pollen record from Birket Qaroun and recent history of the Fayoum, Egypt, Quaternary research, 11:238-256.
- Moraitou- Apostopoulou, M.; G. Verriopoulos and N. Tsipoura (1986). Dimensional differences. Archiv Fur. Hydrobiol., 105: 549-569.

Bathymetrical distribution, biometrical characteristic and length - dry weight relationships of Acartia (paracartia) latisetosa (copepoda - crustacea) of lake Qaroun 127

120:273-277.

- Rose, M. (1993). Copepods pelagiques. Faune de France, 26. Le Chevalier, Paris, 374pp.
- Russell-Hunter, W. D. (1970). Aquatic productivity. The Macmillan Company, New York. 242pp.
- Sabae, S. Z. (1993). Studies on aquatic bacteria of Lake Qaroun, Fayoum-Egypt. M. Sc. Thesis, Fac. of Sci. Tanta Univ. 168pp.
- Sabae, S. Z. (1996). Bacteriological and chemical studies on benthic layers of Lake Qaroun, Fayoum-Egypt. Ph.D. Thesis, Fac. of Sci. Tanta Univ. 192pp.
- Stever, A. (1929). Di Arten der copepodengattung Acartia in der Mediterranean Provinz. Sber. Akad. Wiss. Wien, Mat. Nat. Kl., 138, Abt., 1: 497-516.
- Tester, P. and J. T. Turner (1991). Why is *Acartia tonsa* restricted to estuarine habitats. Proceedings of fourth international conference on Copepoda, Bull. Plankton Soc. Japan, Spec., vol.20: 603-611.
- Tranter, D. J. and S. Abraham (1971). Coexistence of species of Acartiidae (Copepoda) in the cochin backwater, a monsoonal estuarine lagoon. Marine Biology, 11: 22-241.
- Uye, S. (1982). Length-weight relationship of important zooplankton from the Inland Sea of Japan, 38: 149-158.
- Wilbert (1995). Benthic ciliates of salt lakes. Acta Protoz. 34: 271-288.
- Williams, R. and D. B. Robins (1982). Effect of preservation on wet weight, dry weight, Nitrogen and Carbon contents of Calanus helgolandicus (Crustacea, Copepoda). Marine Biology, 71: 17-28.

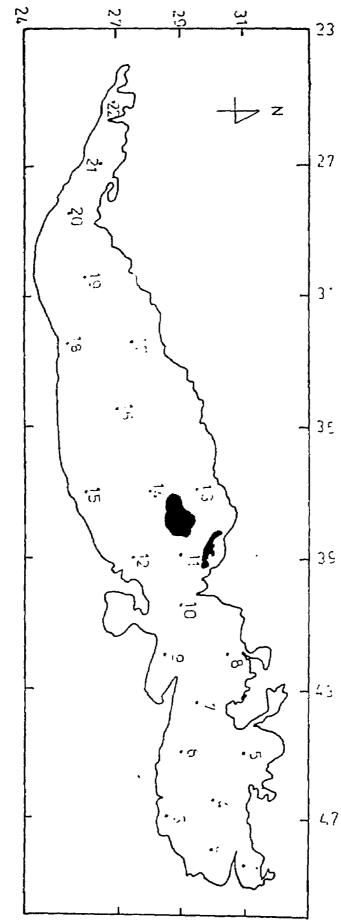


Figure (1): Map of Lake Qaroun showing stations of study

.

Bathymetrical distribution, biometrical characteristic and length - dry weight relationships of acartia (paracartia) latisetosa (copepoda - crustacea) of lake qaroun 129

Table 1. Total length (mm), prosome length and width (mm), urosome length and width (mm), furcal rami length and width (mm), and left first antenna length and width (mm) of female and male *Acartia latisetosa* of Qaroun Lake.

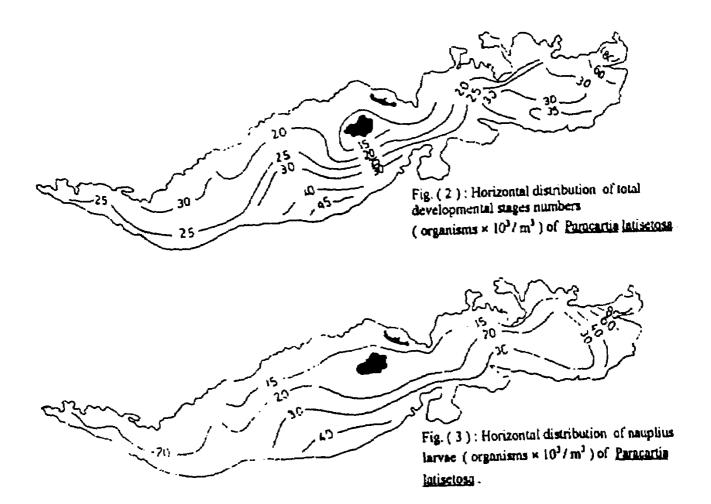
Sex			Female			Male	
Items	Range	Maximum	Minimum	Average	Maximum	Minimum	Average
Total length		0.9060	0.7164	0.8578	0.8994	0.8171	0.8385
Prosome	L.	0.7244	0.5612	0.6672	0.6748	0.6155	0.6497
	W.	0.2425	0.20.5	0.2237	0.2411	0.1581	0.2105
Urosome	L.	0.1156	0.0794	0.1115	0.1975	0.1531	0.1801
	W.	0.1813	0.0706	0.1066	0.0534	0.0662	0.0589
Furcal Rami	L	0.0889	0.0581	0.0748	0.0316	0.0263	0.0282
	W.	0.0425	0.0306	0.0379	0.0277	0.0198	0.0248
Left A1	L	0.7242	0.5839	0.6532	0.6284	0.5592	0.5993
· · · · · · · · · · · · · · · · · · ·	W	0.0237	0.0156	0.0185	0.0319	0.0158	0.0213

of Acartia latisetosa		Jrosome length (UL)
between lengths (mm) of the different parts of Acartia latisetosa		Prosome length (PL) Ur
	ı Lake.	Total length (TL)
Table 2. Linear regression t	of Qaroun Lake.	

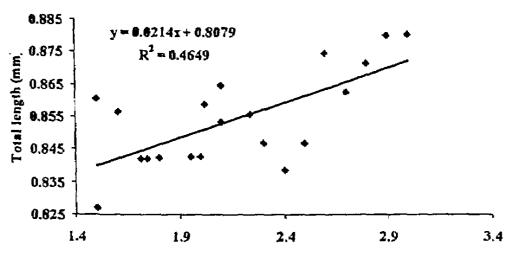
	Total length	th (TL)	Prosome length (PL)	gth (PL)	Urosome length (UL)	gth (UL)
	Female	Male	Female	Male	Female	Male
Furcal rami length (FR)	FL-0.8223TL+0.0561 R ⁵ -0.814	FL-4.0164TL+4.0193 R ³ -4.0344	FL4.0045FL+4.0778 R ² -0.0005	FL-0,0323PL+0.0072 R ³ -0,1823	рг.—в.ө1ө/тг.ня.ө193 рг.—е.00457г.ня.0778 рг.—6.03237г.на.0072 рг.—е.2413UL-на.6515 рг.—е.0366UL-ня.952 R ³ —е.6244 R ³ —е.62665 R ³ —е.1823 R ³ —е.1823	FL-4.036UL+4.0352 R ¹ -0.0754
Urosome length (UL)	UL-0.1272TL-0.0102 R ² -0.2659	UL=0.3848TL-0.15 R ² =0.6677	UL-0.0156PL+0.0861 UL-0.4107PL-0.0868 R ² -0.0033 R ² -0.3282	UL=0.4107PL-0.0\$68 R ² =0.3282		
Prosome length (PL) R-0.8505TL-0.0459		PL-0.6158+0.1215 R ² -0.879				

Table 3. Linear regression between length (mm) and width (mm) of the different parts of Acartia latisetosa of Qaroun Lake.

	Antennule	Prosome	Urosome	Furcal rami
Female	W=0.0078L+0.0134 R ² =0.0163	$ \begin{array}{c c c c c c c c c c c c c c c c c c c $	W=1.3047L-0.0193 R ² =0.3014	W=-0.0274L+0.0399 R ² =0.0037
Male	W=-0.085L+0.0722 R ² =0.1171	$ \begin{array}{c c c c c c c c c c c c c c c c c c c $	W=-0.0132L+0.0616 R ² =0.0019	W=-0.135L+0.0286 R ² =0.0104



Bathymetrical distribution, biometrical characteristic and length - dry weight relationships of Acartia (paracartia) latisetosa (copepoda - crustacea) of lake Oaroun



Dry weight (microgram)

Fig. 9. Relationship between dry weight (microgram) and total length (mm) of female Acartia latisetess of Qarun Lake.

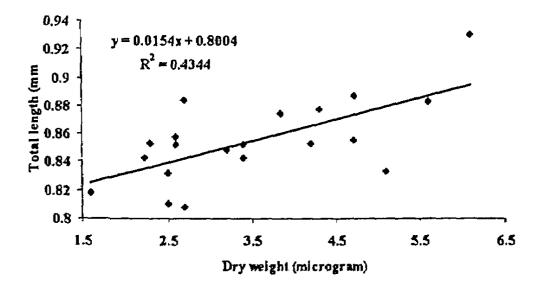
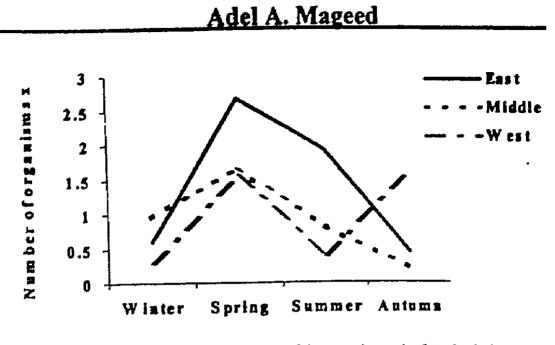
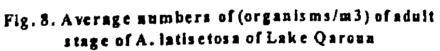


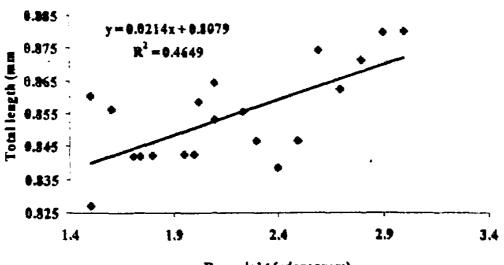
Fig. 10. Relationship between dry weight (microgram) and total length (mm) of male Acartia latisetosa of Qarun Lake.





Bathymetrical distribution, biometrical characteristic and length - dry weight relationships of acartia (paracartia) latisetosa (copepoda - crustacea) of lake garoun

135



Dry weight (microgram)

Fig. 9. Relationship between dry weight (microgram) and total length (mm) of female Asartin latisetses of Qarun Lake.

